

Q1-2020 **IDEA European Electronic Component** Quarterly graphics package

in association with the local trade associations:























South Africa

Russia

Italy

IJK

Australasia

This package of 24 different quarterly graphics is derived from IDEA statistics produced quarterly using inputs from distribution member companies in the UK, Germany, France, Italy, Sweden, Norway, Denmark, Finland, Switzerland and Austria. The numbers shown represent the actual sales by IDEA affiliated Trade Association member companies which in turn comprise 74% of the available markets so reflect an accurate market trend.

COUNTRY	Association	Approx. DTAM (Distribution Total Available Market) 2019	Summation of Association Members Returns 2019	Approx. Share of DTAM (Distribution Total Available Market) represented by Association's Members 2019
France	SPDEI	€958 Mill	€728 Mill	76%
UK	ecsn/afdec	€1561 Mill	€1280 Mill	82%
Italy	ASSODEL	€1560 Mill	€1201 Mill	77%
Nordic	Via ecsn/afdec	€996 Mill	€578 Mill	48%
Germany	FBDI	€4287 Mill	€3344 Mill	78%
Switzerland	FBDI	€536 Mill	€300 Mill	56%
Austria	FBDI	€493 Mill	€301 Mill	61%

IMPORTANT NOTE: To ensure that exchange rate variations do not confuse the trend, the exchange rates shown are the 2019 Local currency/€ conversion rates. The 2019 average rates are: UK Pound/€ 0.8779, Danish Krona/€ 7.4690, Norwegian Krona/€ 9.8515, Swedish Krona/€ 10.5891.

The graphics are designed for use by member companies of Trade Associations affiliated to IDEA and by the Press. They are published in .pdf & word formats to enable users to easily copy individual graphics into their own documents or be published electronically on the web and local networks. This document will be updated every quarter immediately the IDEA Quarterly stats have been published.

Contents

Page	Graphic no.	Content
4	Т1	Total electronic component Booking, billing & Book:bill ratio (Total distribution electronic component booking, billing and book:bill ratio for Germany, France, Italy, UK, Sweden, Denmark, Finland, Switzerland and Austria)
4	T2	Total electronic component bookings trend (Distribution orders for electronic components by country comparing current quarter with both prior quarter and same quarter prior year and YTD)
5	Т3	Total electronic component billings trend (Distribution sales of electronic components by country comparing current quarter with both prior quarter and same quarter prior year and YTD)
5	T4	Total electronic component year-to-date billings trend (Cumulative sales of electronic components via distribution by country for current year-to-date compared with the same period prior year)
6	T5	Total electronic component year-to-date booking trend (Cumulative orders for electronic components via distribution by country for current year-to-date compared with the same period prior year)
6	Т6	Total electronic component tendential index by country (Trend showing growth/decline % in quarterly sales of all electronic components by country compared with the same quarter prior year)
7	S1	Semiconductor Booking, billing & Book:bill ratio (Semiconductor booking, billing and book:bill ratio for Germany, France, Italy, UK, Sweden, Denmark, Finland, Switzerland and Austria)
7	S2	Semiconductor bookings trend (Distribution orders for semiconductors by country comparing current quarter with both prior quarter and same quarter prior year and YTD)
8	S3	Semiconductor billings trend (Distribution sales of semiconductors by country comparing current quarter with both prior quarter and same quarter prior year and YTD)
8	S4	Semiconductor year-to-date billings trend (Cumulative sales of semiconductors via distribution by country for current year-to-date compared with the same period prior year)
9	S5	Semiconductor year-to-date booking trend (Cumulative orders for semiconductors via distribution by country for current year-to-date compared with the same period prior year)
9	S6	Semiconductor tendential index by country (Trend showing growth/decline % in quarterly sales of semiconductors by country compared with the same quarter prior year)
10	P1	Passive component Booking, billing & Book:bill ratio (Passives component booking, billing and book:bill ratio for Germany, France, Italy, UK, Sweden, Denmark, Finland, Switzerland and Austria)
10	P2	Passive component bookings trend (Distribution orders for passive components by country comparing current quarter with both prior quarter and same quarter prior year and YTD)

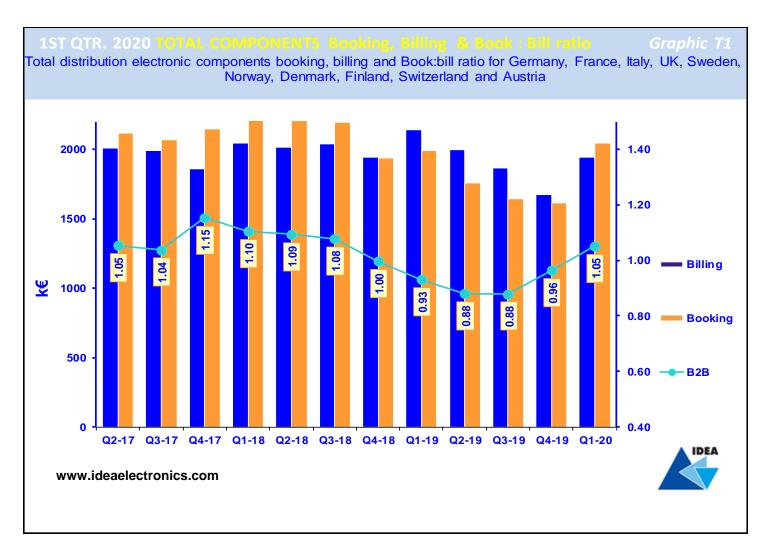
11	P3	Passive component billings trend (Distribution sales of passive components by country comparing current quarter with both prior quarter and same quarter prior year and YTD)
11	P4	Passive component year-to-date billings trend (Cumulative sales of passive components via distribution by country for current year-to-date compared with the same period prior year)
12	P5	Passive component year-to-date booking trend (Cumulative orders for passive components via distribution by country for current year-to-date compared with the same period prior year)
12	P6	Passive component tendential index by country (Trend showing growth/decline % in quarterly sales of passive components by country compared with the same quarter prior year)
13	E1	Electromechanical component Booking, billing & Book:bill ratio (Electromechanical component booking, billing and book:bill ratio for Germany, France, Italy, UK, Sweden, Denmark, Finland, Switzerland and Austria)
13	E2	Electromechanical component bookings trend (Distribution orders for electromechanical components by country comparing current quarter with both prior quarter and same quarter prior year and YTD)
14	E3	Electromechanical component billings trend (Distribution sales of electromechanical components by country comparing current quarter with both prior quarter and same quarter prior year and YTD)
14	E4	Electromechanical component year-to-date billings trend (Cumulative sales of electromechanical components via distribution by country for current year-to-date compared with the same period prior year)
15	E5	Electromechanical component year-to-date booking trend (Cumulative orders for electromechanical components via distribution by country for current year-to-date compared with the same period prior year)
15	E6	Electromechanical component tendential index by country (Trend showing growth/decline % in quarterly sales of electromechanical components by country compared with the same quarter prior year)
16		Data input by Country and Component The Data supplied by contributing Associations used to produce this Graphics Package.

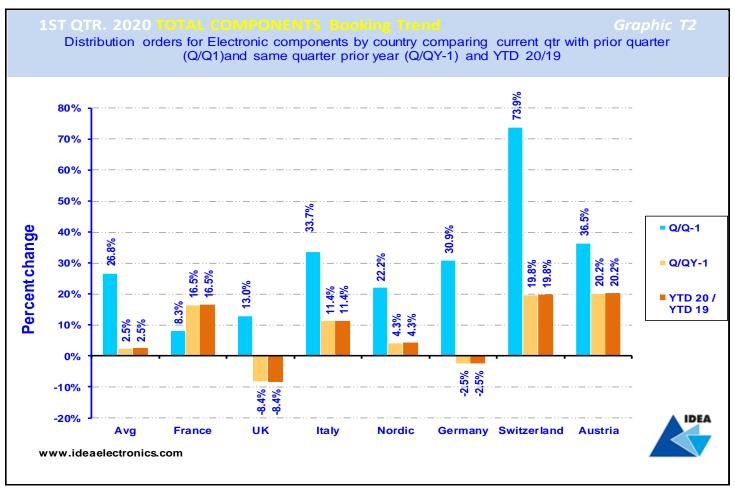
These graphics have been prepared by ecsn (afdec) in the UK and any queries should be addressed to:-

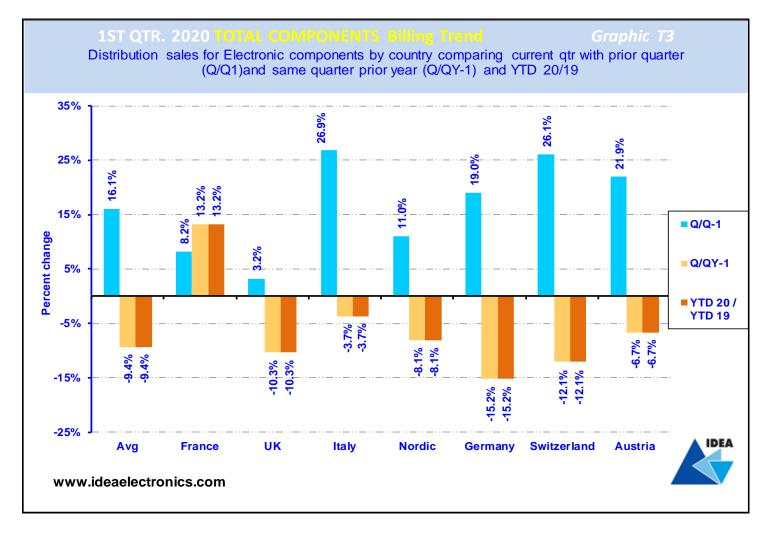
Graham Waite, Telephone: 44 (0) 1763 274748 or by Email: enquiries@ecsn-uk.org

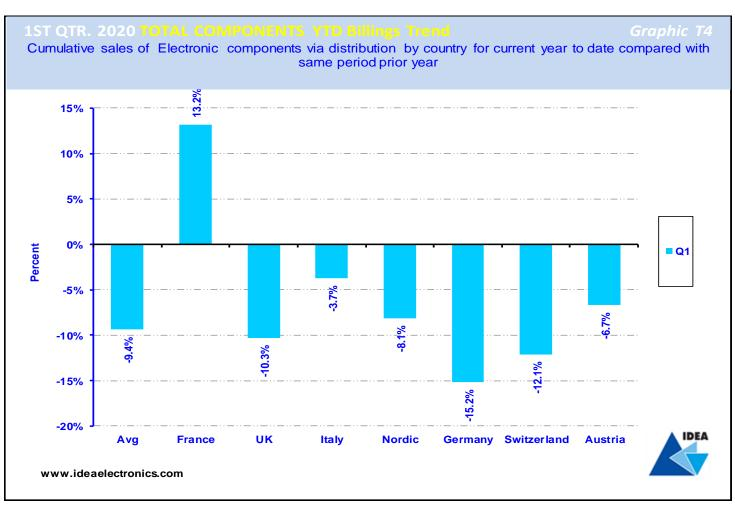
IDEA Secretariat: Laura Baronchelli

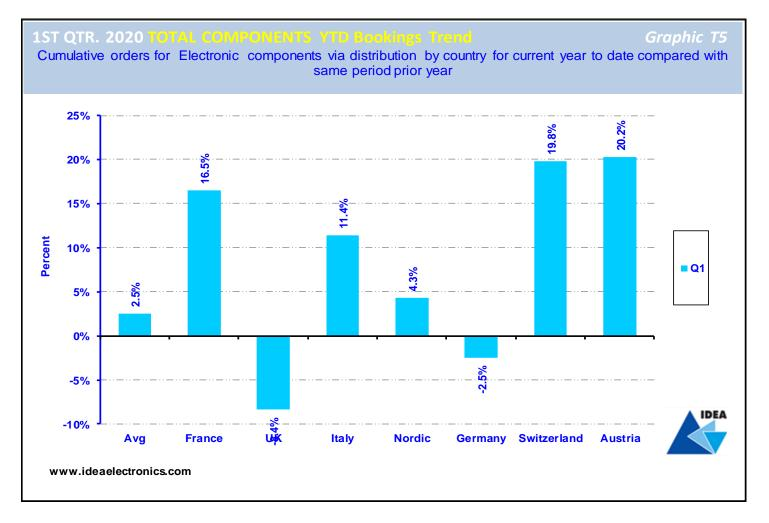
Via Console Flaminio, 19
I-20134 Milan
Italy
Phone +39 02 210 111 251
Fax +39 02 210 111 222
segreteria@ideaelectronics.com
http://www.ideaelectronics.com/

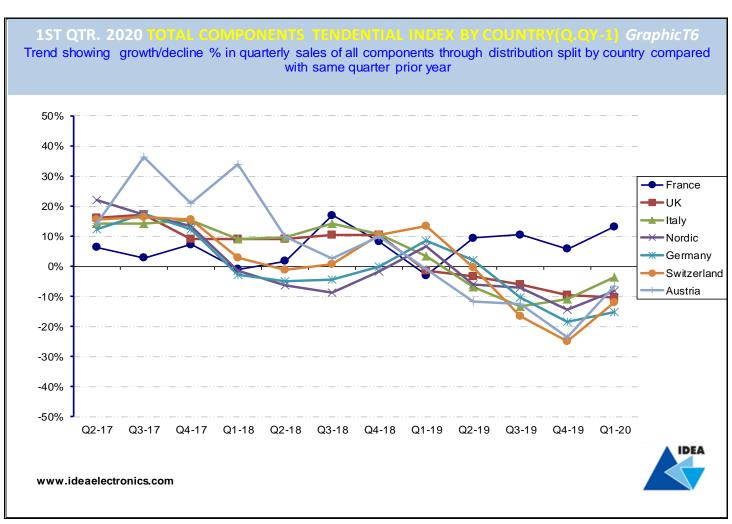


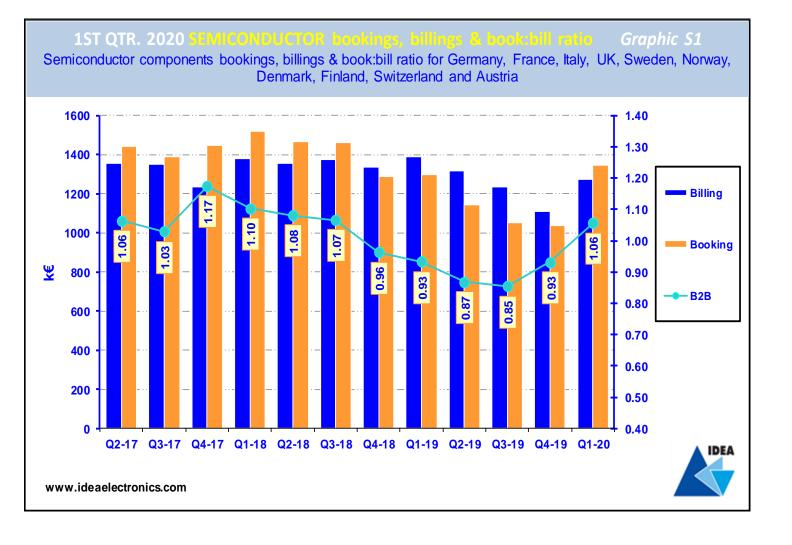


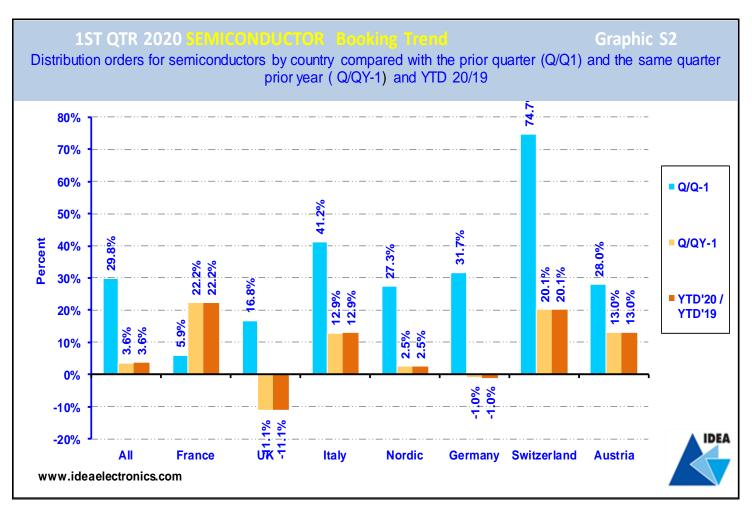


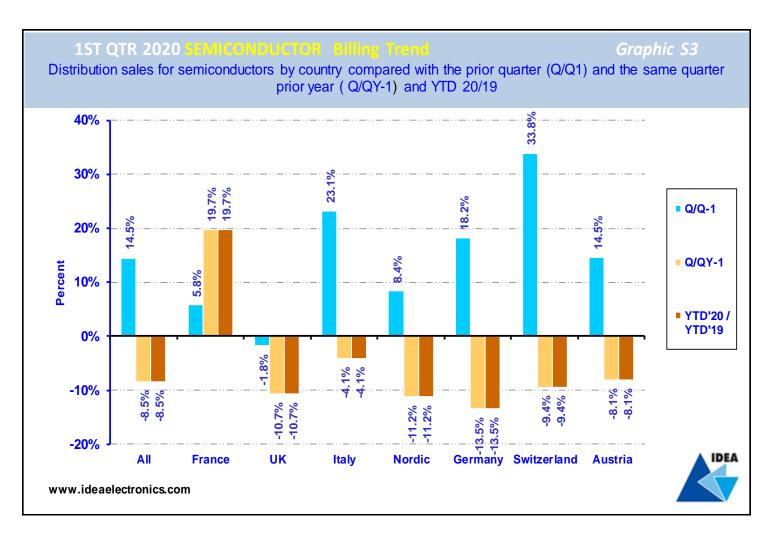


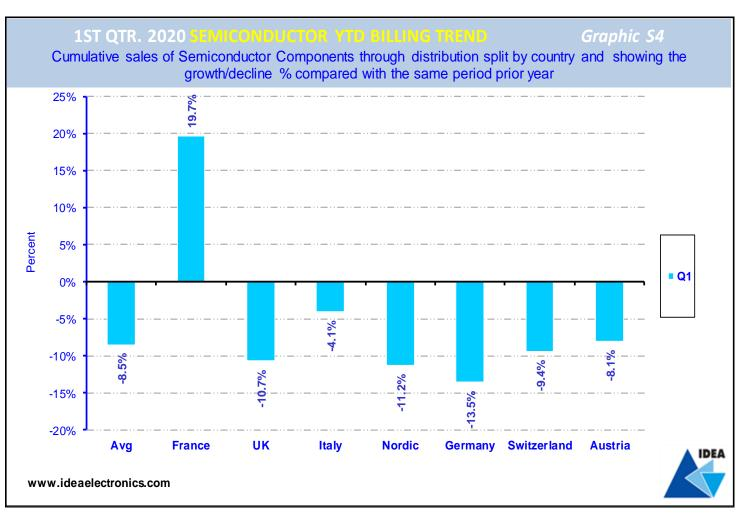


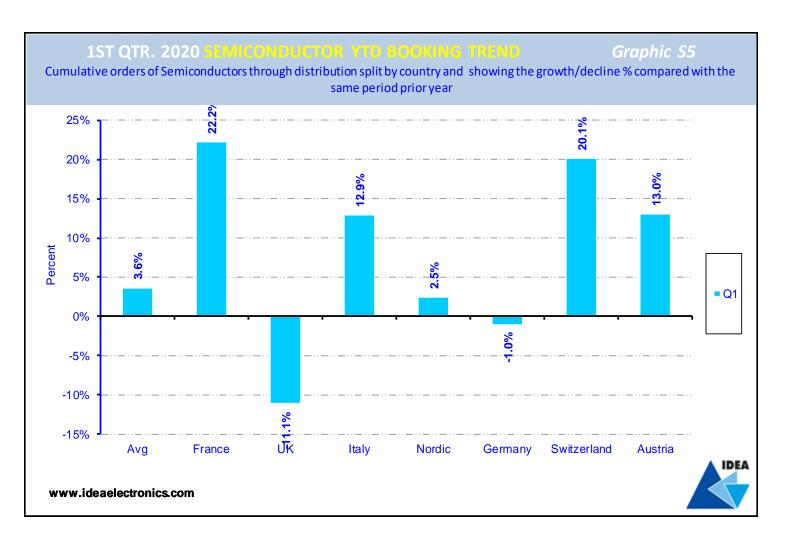


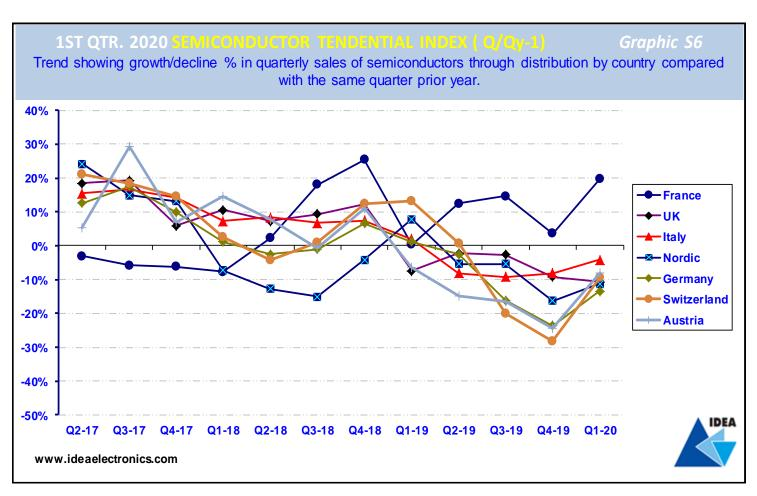


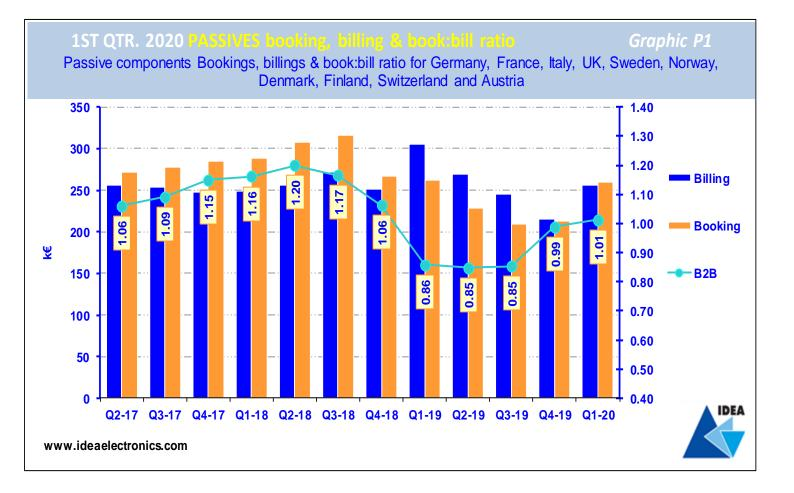


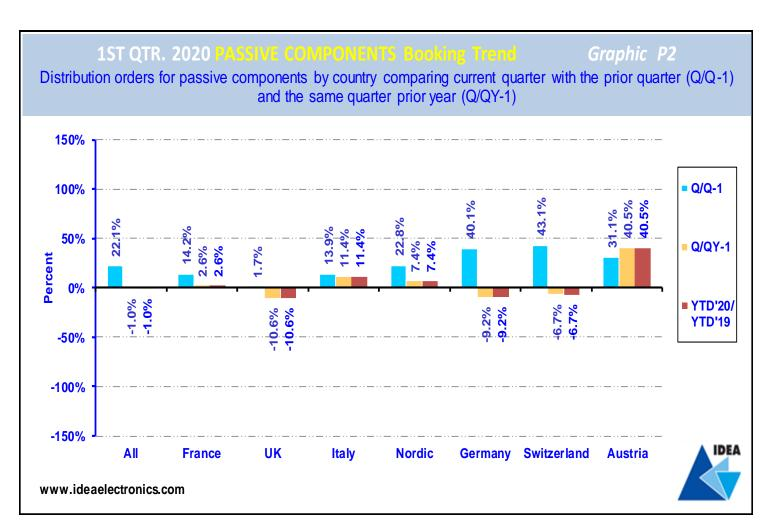


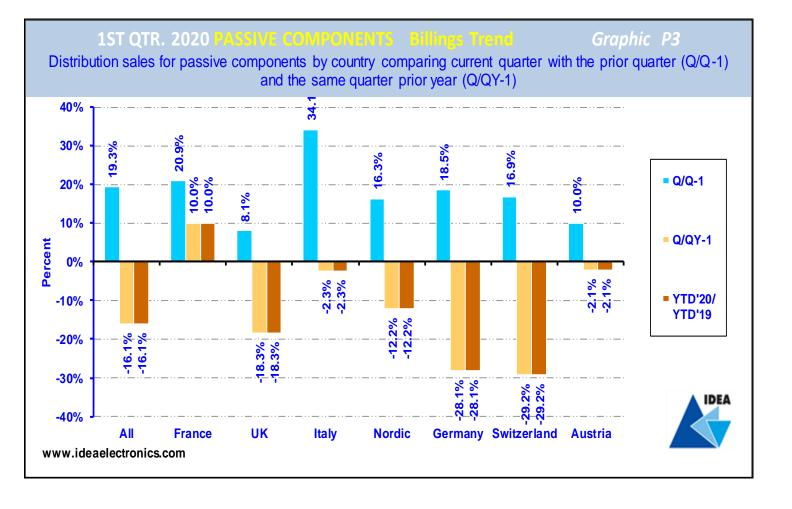


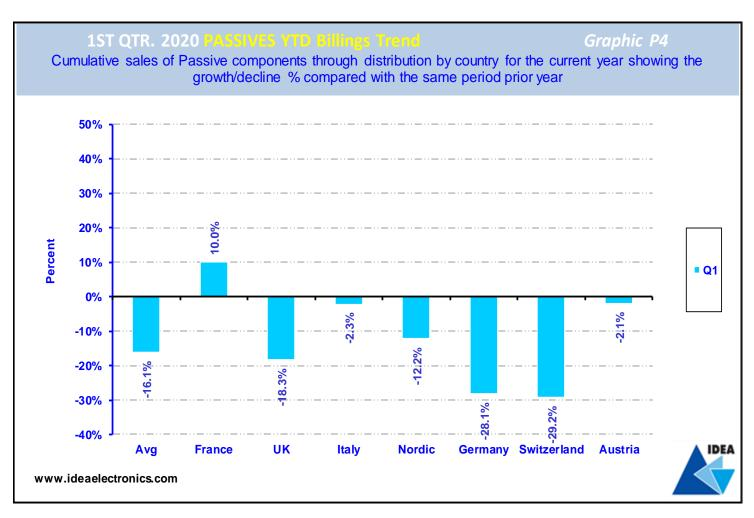


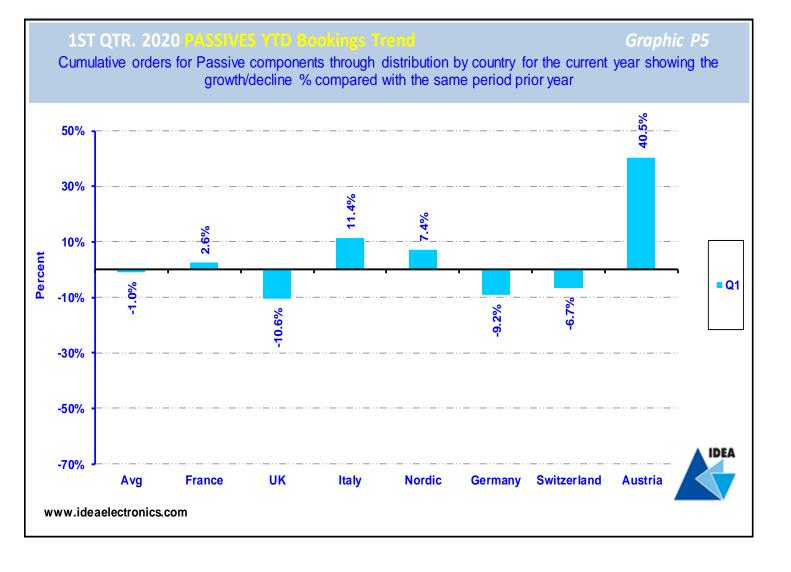


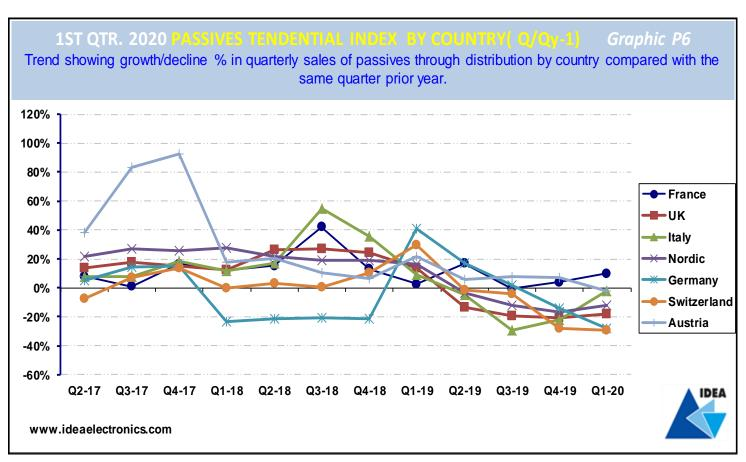


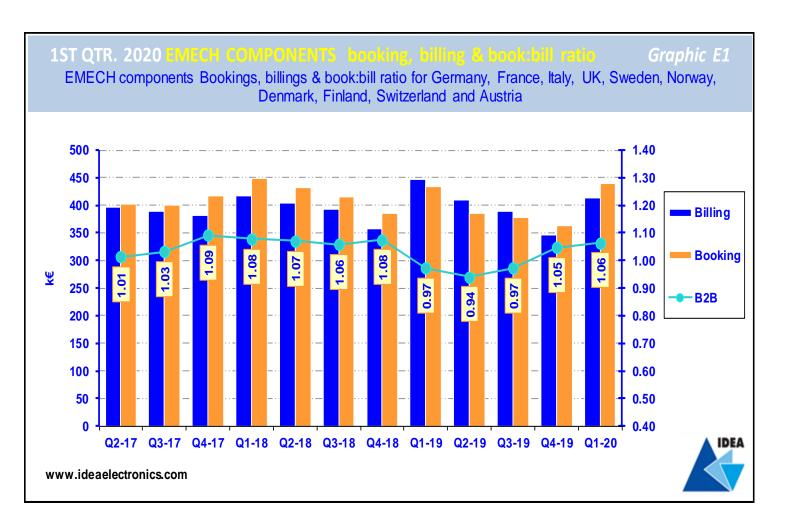


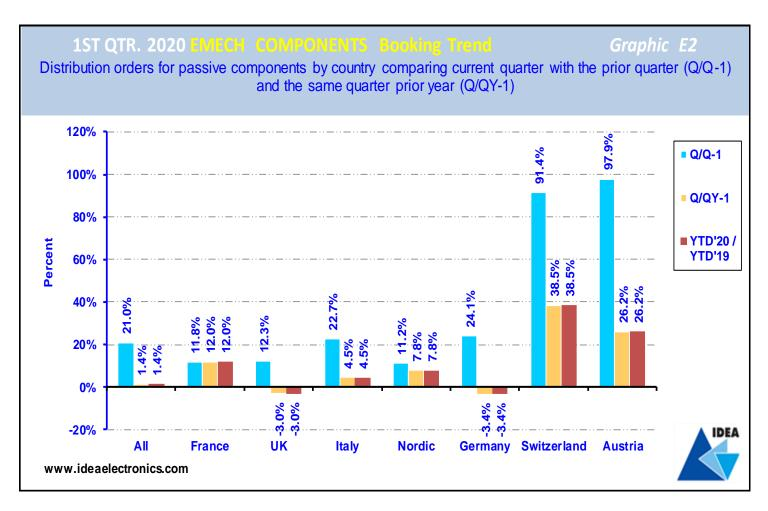


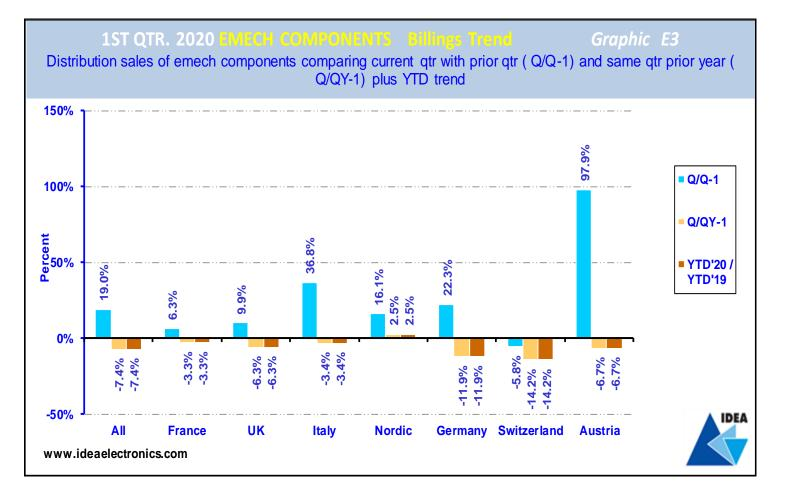


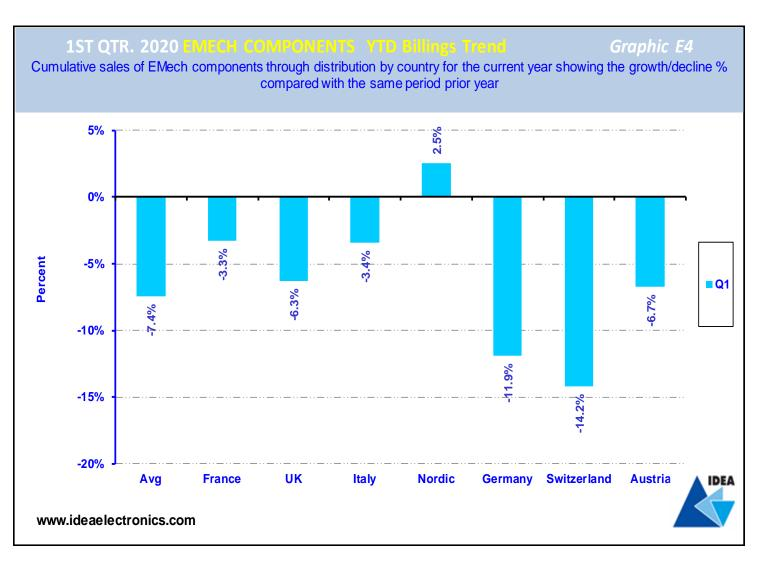


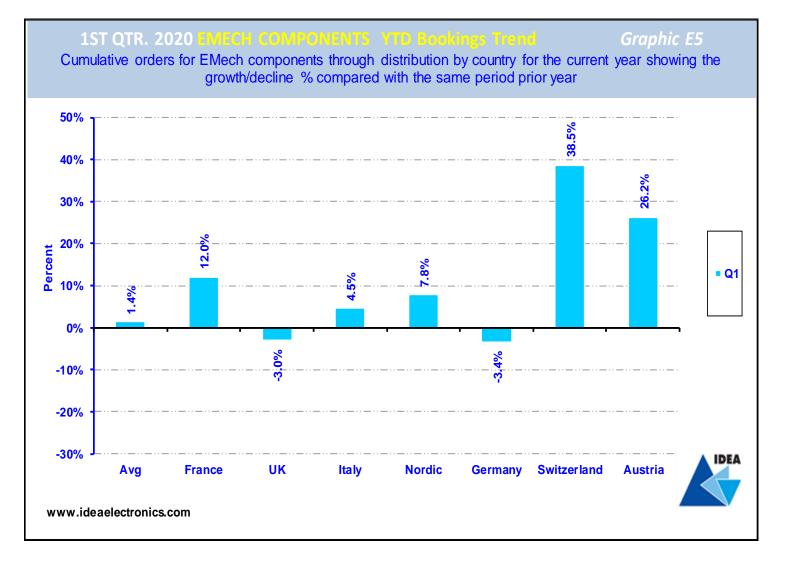


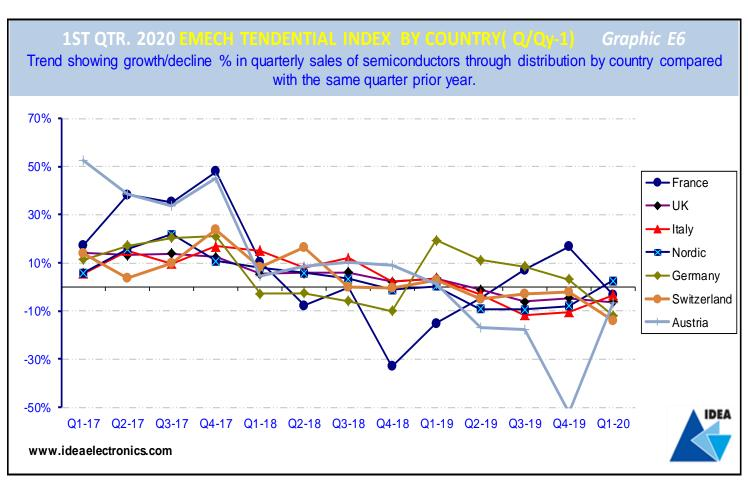












Data input by Country and Component

	Cataona	A ativity	00.40	02.40	04.40	04.40	00.40	02.40	04.40	04.00
Country	Category	Activity	Q2-18	Q3-18	Q4-18	Q1-19	Q2-19	Q3-19	Q4-19	Q1-20
All	Semis	Bookings	1,467	1,463	1,285	1,296	1,144	1,053	1,035	1,344
		Billings	1,358	1,373	1,335	1,390	1,319	1,233	1,111	1,272
	Passives	Bookings	308	317	267	262	228	210	212	259
		Billings	256	272	251	305	269	246	215	256
	Emech/Other	Bookings	433	416	384	433	385	379	363	439
		Billings	404	393	358	446	409	390	347	413
	Totals	-	2,207	2,195	1,936	1,992	1,758	1,641	1,611	2,042
	Totals	Bookings		-	-				-	-
	_	Billings	2,018	2,037	1,944	2,142	1,997	1,868	1,673	1,941
Country	Category	Activity	Q2-18	Q3-18	Q4-18	Q1-19	Q2-19	Q3-19	Q4-19	Q1-20
France	Semis	Bookings	109	99	107	102	110	114	118	125
		Billings	104	109	114	104	117	125	118	125
	Passives	Bookings	34	33	27	32	29	27	29	33
		Billings	29	30	26	30	33	30	27	33
	Emech/Other	Bookings	38	33	25	32	30	33	32	36
	Linecii/Other	_	38	36	27	35	36	39	32	34
		Billings								
	Totals	Bookings	181	165	159	167	169	174	179	194
		Billings	171	176	168	170	187	194	177	192
Country	Category	Activity	Q2-18	Q3-18	Q4-18	Q1-19	Q2-19	Q3-19	Q4-19	Q1-20
UK	Semis	Bookings	196	187	175	181	164	159	137	160
		Billings	182	191	178	178	178	186	162	159
	Passives	Bookings	53	51	43	45	38	40	40	40
	1 4331753									
		Billings	47	50	46	48	41	40	36	39
	Emech/Other	Bookings	112	108	101	112	107	99	97	109
		Billings	106	109	100	112	105	102	95	105
	Totals	Bookings	362	346	320	338	308	299	274	310
		Billings	335	350	324	337	323	329	293	303
Country	Category	Activity	Q2-18	Q3-18	Q4-18	Q1-19	Q2-19	Q3-19	Q4-19	Q1-20
	Semis	Bookings	237	227	167	239	186	179	191	270
italy	Jeiliis									
		Billings	239	208	198	233	220	189	182	224
	Passives	Bookings	62	66	60	49	43	37	48	54
		Billings	52	58	52	56	50	41	40	54
	Emech/Other	Bookings	56	52	46	53	45	39	45	55
		Billings	55	47	45	57	53	41	40	55
	Totals	Bookings	355	346	273	341	275	255	284	380
	rotato	Billings	346	313	294	345	323	271	262	333
Country	Catagony		Q2-18	Q3-18	Q4-18	Q1-19	Q2-19	Q3-19	Q4-19	Q1-20
Country	Category	Activity			-					
Nordic	Semis	Bookings	122	105	113	95	90	77	76	97
		Billings	104	98	106	109	99	93	89	97
	Passives	Bookings	16	15	15	13	13	11	11	14
		Billings	14	13	14	15	13	12	11	13
	Emech/Other	Bookings	37	33	35	37	33	32	36	40
		Billings	38	36	36	37	35	33	33	38
	Totals	_	175	152	162	144	136	120	123	151
	TOTALS	Bookings								
		Billings	156	147	156	161	147	137	134	148
Country	Category	Activity	Q2-18	Q3-18	Q4-18	Q1-19	Q2-19	Q3-19	Q4-19	Q1-20
Germany	Semis	Bookings	679	714	605	580	508	447	426	574
		Billings	620	652					436	
	Passives			032	623	650	604	547	436	562
		Bookings	115	128	99	650 103	604 82	547 78		
				128	99	103	82	78	476 67	562 94
	Emech/Other	Billings	95	128 100	99 93	103 132	82 111	78 102	476 67 80	562 94 95
	Emech/Other	Billings Bookings	95 167	128 100 165	99 93 153	103 132 180	82 111 152	78 102 156	476 67 80 140	562 94 95 173
		Billings Bookings Billings	95 167 144	128 100 165 143	99 93 153 127	103 132 180 182	82 111 152 160	78 102 156 155	476 67 80 140 131	562 94 95 173 160
	Emech/Other Totals	Billings Bookings Billings Bookings	95 167 144 961	128 100 165 143 1006	99 93 153 127 857	103 132 180 182 863	82 111 152 160 742	78 102 156 155 681	476 67 80 140 131 643	562 94 95 173 160 842
		Billings Bookings Billings	95 167 144	128 100 165 143	99 93 153 127	103 132 180 182	82 111 152 160	78 102 156 155	476 67 80 140 131	562 94 95 173 160
		Billings Bookings Billings Bookings	95 167 144 961	128 100 165 143 1006	99 93 153 127 857	103 132 180 182 863	82 111 152 160 742	78 102 156 155 681	476 67 80 140 131 643	562 94 95 173 160 842
	Totals Category	Billings Bookings Billings Bookings Billings	95 167 144 961 858	128 100 165 143 1006 895	99 93 153 127 857 844	103 132 180 182 863 964	82 111 152 160 742 875	78 102 156 155 681 803	476 67 80 140 131 643 687	562 94 95 173 160 842 818
Country	Totals Category	Billings Bookings Billings Bookings Billings Activity Bookings	95 167 144 961 858 Q2-18	128 100 165 143 1006 895 Q3-18	99 93 153 127 857 844 Q4-18 66	103 132 180 182 863 964 Q1-19	82 111 152 160 742 875 Q2-19 50	78 102 156 155 681 803 Q3-19 41	476 67 80 140 131 643 687 Q4-19	562 94 95 173 160 842 818 Q1-20 71
Country Switzerland	Totals Category Semis	Billings Bookings Billings Bookings Billings Activity Bookings Billings	95 167 144 961 858 Q2-18 65	128 100 165 143 1006 895 Q3-18 72 64	99 93 153 127 857 844 Q4-18 66 62	103 132 180 182 863 964 Q1-19 59 66	82 111 152 160 742 875 Q2-19 50 58	78 102 156 155 681 803 Q3-19 41 51	476 67 80 140 131 643 687 Q4-19 40	562 94 95 173 160 842 818 Q1-20 71
Country Switzerland	Totals Category	Billings Bookings Billings Bookings Billings Activity Bookings Billings Billings	95 167 144 961 858 Q2-18 65 57	128 100 165 143 1006 895 Q3-18 72 64	99 93 153 127 857 844 Q4-18 66 62	103 132 180 182 863 964 Q1-19 59 66	82 111 152 160 742 875 Q2-19 50 58	78 102 156 155 681 803 Q3-19 41 51	476 67 80 140 131 643 687 Q4-19 40 45	562 94 95 173 160 842 818 Q1-20 71 60
Country Switzerland	Category Semis Passives	Billings Bookings Billings Bookings Billings Activity Bookings Billings Bookings Billings Bookings	95 167 144 961 858 Q2-18 65 57 10	128 100 165 143 1006 895 Q3-18 72 64 9	99 93 153 127 857 844 Q4-18 66 62 8	103 132 180 182 863 964 Q1-19 59 66 8	82 111 152 160 742 875 Q2-19 50 58 6	78 102 156 155 681 803 Q3-19 41 51 6	476 67 80 140 131 643 687 Q4-19 40 45 5	562 94 95 173 160 842 818 Q1-20 71 60 7
Country Switzerland	Totals Category Semis	Billings Bookings Billings Bookings Billings Activity Bookings Billings Bookings Billings Bookings Billings	95 167 144 961 858 Q2-18 65 57 10	128 100 165 143 1006 895 Q3-18 72 64 9	99 93 153 127 857 844 Q4-18 66 62 8	103 132 180 182 863 964 Q1-19 59 66 8	82 111 152 160 742 875 Q2-19 50 58 6 7	78 102 156 155 681 803 Q3-19 41 51 6	476 67 80 140 131 643 687 Q4-19 40 45 5	562 94 95 173 160 842 818 Q1-20 71 60 7
Country Switzerland	Category Semis Passives	Billings Bookings Billings Bookings Billings Activity Bookings Billings Bookings Billings Bookings Billings Bookings Billings	95 167 144 961 858 Q2-18 65 57 10 7	128 100 165 143 1006 895 Q3-18 72 64 9 7	99 93 153 127 857 844 Q4-18 66 62 8 8	103 132 180 182 863 964 Q1-19 59 66 8 9	82 111 152 160 742 875 Q2-19 50 58 6 7	78 102 156 155 681 803 Q3-19 41 51 6 7	476 67 80 140 131 643 687 Q4-19 40 45 5 6 7	562 94 95 173 160 842 818 Q1-20 71 60 7
Country Switzerland	Category Semis Passives	Billings Bookings Billings Bookings Billings Activity Bookings Billings Bookings Billings Bookings Billings	95 167 144 961 858 Q2-18 65 57 10 7	128 100 165 143 1006 895 Q3-18 72 64 9	99 93 153 127 857 844 Q4-18 66 62 8 8 10 9	103 132 180 182 863 964 Q1-19 59 66 8	82 111 152 160 742 875 Q2-19 50 58 6 7	78 102 156 155 681 803 Q3-19 41 51 6	476 67 80 140 131 643 687 Q4-19 40 45 5	562 94 95 173 160 842 818 Q1-20 71 60 7
Country Switzerland	Category Semis Passives Emech/Other	Billings Bookings Billings Bookings Billings Activity Bookings Billings Bookings Billings Bookings Billings Bookings Billings	95 167 144 961 858 Q2-18 65 57 10 7	128 100 165 143 1006 895 Q3-18 72 64 9 7	99 93 153 127 857 844 Q4-18 66 62 8 8	103 132 180 182 863 964 Q1-19 59 66 8 9	82 111 152 160 742 875 Q2-19 50 58 6 7	78 102 156 155 681 803 Q3-19 41 51 6 7	476 67 80 140 131 643 687 Q4-19 40 45 5 6 7	562 94 95 173 160 842 818 Q1-20 71 60 7
Country Switzerland	Category Semis Passives Emech/Other	Billings Bookings Billings Bookings Billings Activity Bookings Billings Bookings Billings Bookings Billings Bookings Billings Bookings Billings Billings Bookings Billings	95 167 144 961 858 Q2-18 65 57 10 7 10 10 85	128 100 165 143 1006 895 Q3-18 72 64 9 7 111	99 93 153 127 857 844 Q4-18 66 62 8 8 10 9	103 132 180 182 863 964 Q1-19 59 66 8 9 10 10	82 111 152 160 742 875 Q2-19 50 58 6 7 10 10	78 102 156 155 681 803 Q3-19 41 51 6 7 8 9	476 67 80 140 131 643 687 Q4-19 40 45 5 6 7 9 53	562 94 95 173 160 842 818 Q1-20 71 60 7 7 7 14 9
Country Switzerland	Category Semis Passives Emech/Other Totals Category	Billings Bookings Billings Bookings Billings Activity Bookings Billings Bookings Billings Bookings Billings Bookings Billings Billings Bookings Billings Activity	95 167 144 961 858 Q2-18 65 57 10 7 10 85 75 Q2-18	128 100 165 143 1006 895 Q3-18 72 64 9 7 111 9	99 93 153 127 857 844 Q4-18 66 62 8 8 10 9 84 80 Q4-18	103 132 180 182 863 964 Q1-19 59 66 8 9 10 10 76 86 Q1-19	82 111 152 160 742 875 Q2-19 50 58 6 7 10 10 66 74	78 102 156 155 681 803 Q3-19 41 51 6 7 8 9 56 67	476 67 80 140 131 643 687 Q4-19 40 45 5 6 7 9 53 60 Q4-19	562 94 95 173 160 842 818 Q1-20 71 60 7 7 14 9
Country Switzerland	Category Semis Passives Emech/Other	Billings Bookings Billings Bookings Billings Activity Bookings Billings	95 167 144 961 858 Q2-18 65 57 10 7 10 10 85 75 Q2-18	128 100 165 143 1006 895 Q3-18 72 64 9 7 11 9 92 80 Q3-18	99 93 153 127 857 844 Q4-18 66 62 8 8 10 9 84 80 Q4-18 53	103 132 180 182 863 964 Q1-19 59 66 8 9 10 10 76 86 Q1-19 41	82 111 152 160 742 875 Q2-19 50 58 6 7 10 10 66 74 Q2-19	78 102 156 155 681 803 Q3-19 41 51 6 7 8 9 56 67 Q3-19 36	476 67 80 140 131 643 687 Q4-19 40 45 5 6 7 9 53 60 Q4-19 36	562 94 95 173 160 842 818 Q1-20 71 60 7 7 14 9 92 75 Q1-20 46
Country Switzerland Country Austria	Category Semis Passives Emech/Other Totals Category Semis	Billings Bookings Billings Bookings Billings Activity Bookings Billings	95 167 144 961 858 Q2-18 65 57 10 7 10 10 85 75 Q2-18	128 100 165 143 1006 895 Q3-18 72 64 9 7 11 9 92 80 Q3-18 59	99 93 153 127 857 844 Q4-18 66 62 8 8 10 9 84 80 Q4-18 53 53	103 132 180 182 863 964 Q1-19 59 66 8 9 10 10 76 86 Q1-19 41 50	82 111 152 160 742 875 Q2-19 50 58 6 7 10 10 66 74 Q2-19 36 43	78 102 156 155 681 803 Q3-19 41 51 6 7 8 9 56 67 Q3-19 36 43	476 67 80 140 131 643 687 Q4-19 40 45 5 6 7 9 53 60 Q4-19 36 40	562 94 95 173 160 842 818 Q1-20 71 60 7 7 14 9 92 75 Q1-20 46
Country Switzerland Country Austria	Category Semis Passives Emech/Other Totals Category	Billings Bookings Billings Bookings Billings Activity Bookings Billings	95 167 144 961 858 Q2-18 65 57 10 7 10 10 85 75 Q2-18 58	128 100 165 143 1006 895 Q3-18 72 64 9 7 111 9 92 80 Q3-18 59 51	99 93 153 127 857 844 Q4-18 66 62 8 8 10 9 84 80 Q4-18 53 53	103 132 180 182 863 964 Q1-19 59 66 8 9 10 10 76 86 Q1-19 41 50 12	82 111 152 160 742 875 Q2-19 50 58 6 7 10 10 66 74 Q2-19 36 43	78 102 156 155 681 803 Q3-19 41 51 6 7 8 9 56 67 Q3-19 36 43	476 67 80 140 131 643 687 Q4-19 40 45 5 6 7 9 53 60 Q4-19 36 40 13	562 94 95 173 160 842 818 Q1-20 71 60 7 7 14 9 92 75 Q1-20 46 46
Country Switzerland Country Austria	Category Semis Passives Emech/Other Totals Category Semis	Billings Bookings Billings Bookings Billings Activity Bookings Billings	95 167 144 961 858 Q2-18 65 57 10 7 10 10 85 75 Q2-18	128 100 165 143 1006 895 Q3-18 72 64 9 7 11 9 92 80 Q3-18 59	99 93 153 127 857 844 Q4-18 66 62 8 8 10 9 84 80 Q4-18 53 53	103 132 180 182 863 964 Q1-19 59 66 8 9 10 10 76 86 Q1-19 41 50	82 111 152 160 742 875 Q2-19 50 58 6 7 10 10 66 74 Q2-19 36 43	78 102 156 155 681 803 Q3-19 41 51 6 7 8 9 56 67 Q3-19 36 43	476 67 80 140 131 643 687 Q4-19 40 45 5 6 7 9 53 60 Q4-19 36 40	562 94 95 173 160 842 818 Q1-20 71 60 7 7 14 9 92 75 Q1-20 46
Country Switzerland Country Austria	Category Semis Passives Emech/Other Totals Category Semis	Billings Bookings Billings Bookings Billings Activity Bookings Billings Activity Bookings Billings Billings Bookings Billings	95 167 144 961 858 Q2-18 65 57 10 7 10 10 85 75 Q2-18 58	128 100 165 143 1006 895 Q3-18 72 64 9 7 111 9 92 80 Q3-18 59 51	99 93 153 127 857 844 Q4-18 66 62 8 8 10 9 84 80 Q4-18 53 53	103 132 180 182 863 964 Q1-19 59 66 8 9 10 10 76 86 Q1-19 41 50 12	82 111 152 160 742 875 Q2-19 50 58 6 7 10 10 66 74 Q2-19 36 43	78 102 156 155 681 803 Q3-19 41 51 6 7 8 9 56 67 Q3-19 36 43	476 67 80 140 131 643 687 Q4-19 40 45 5 6 7 9 53 60 Q4-19 36 40 13	562 94 95 173 160 842 818 Q1-20 71 60 7 7 14 9 92 75 Q1-20 46 46
Country Switzerland Country Austria	Category Semis Passives Emech/Other Totals Category Semis Passives	Billings Bookings Billings Bookings Billings Activity Bookings Billings	95 167 144 961 858 Q2-18 65 57 10 7 10 85 75 Q2-18 58 51 18	128 100 165 143 1006 895 Q3-18 72 64 9 7 11 9 92 80 Q3-18 59 51 16	99 93 153 127 857 844 Q4-18 66 62 8 8 10 9 84 80 Q4-18 53 53 15 13	103 132 180 182 863 964 Q1-19 59 66 8 9 10 10 76 86 Q1-19 41 50 12 15	82 111 152 160 742 875 Q2-19 50 58 6 7 10 10 66 74 Q2-19 36 43 18	78 102 156 155 681 803 Q3-19 41 51 6 7 8 9 56 67 Q3-19 36 43 10 14	476 67 80 140 131 643 687 Q4-19 40 45 5 6 7 9 53 60 Q4-19 36 40 13 14	562 94 95 173 160 842 818 Q1-20 71 60 7 7 14 9 92 75 Q1-20 46 46 16
Country Switzerland Country Austria	Category Semis Passives Emech/Other Totals Category Semis Passives Emech/Other	Billings Bookings Billings Bookings Billings Activity Bookings Billings Bookings Billings Bookings Billings Bookings Billings Bookings Billings Bookings Billings Activity Bookings Billings Billings Bookings Billings Bookings Billings Billings Bookings Billings Bookings Billings Bookings Billings	95 167 144 961 858 Q2-18 65 57 10 7 10 85 75 Q2-18 58 51 18	128 100 165 143 1006 895 Q3-18 72 64 9 7 11 9 92 80 Q3-18 59 51 16 13 14	99 93 153 127 857 844 Q4-18 66 62 8 8 10 9 84 80 Q4-18 53 53 15 13	103 132 180 182 863 964 Q1-19 59 66 8 9 10 10 76 86 Q1-19 41 50 12 15 10 13	82 111 152 160 742 875 Q2-19 50 58 6 7 10 10 66 74 Q2-19 36 43 18	78 102 156 155 681 803 Q3-19 41 51 6 7 8 9 56 67 Q3-19 36 43 10 14 10	476 67 80 140 131 643 687 Q4-19 40 45 5 6 7 9 53 60 Q4-19 36 40 13 14 6	562 94 95 173 160 842 818 Q1-20 71 60 7 7 14 9 92 75 Q1-20 46 46 16 15
Country Switzerland Country Austria	Category Semis Passives Emech/Other Totals Category Semis Passives	Billings Bookings Billings Bookings Billings Activity Bookings Billings	95 167 144 961 858 Q2-18 65 57 10 7 10 85 75 Q2-18 58 51 18	128 100 165 143 1006 895 Q3-18 72 64 9 7 11 9 92 80 Q3-18 59 51 16	99 93 153 127 857 844 Q4-18 66 62 8 8 10 9 84 80 Q4-18 53 53 15 13	103 132 180 182 863 964 Q1-19 59 66 8 9 10 10 76 86 Q1-19 41 50 12 15	82 111 152 160 742 875 Q2-19 50 58 6 7 10 10 66 74 Q2-19 36 43 18	78 102 156 155 681 803 Q3-19 41 51 6 7 8 9 56 67 Q3-19 36 43 10 14	476 67 80 140 131 643 687 Q4-19 40 45 5 6 7 9 53 60 Q4-19 36 40 13 14	562 94 95 173 160 842 818 Q1-20 71 60 7 7 14 9 92 75 Q1-20 46 46 16